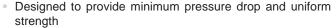


Grooved End Fittings - Series 45 (PL)



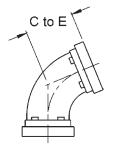
- Maximum working pressure is 1000 PSI
- Ductile iron body with rust inhibiting paint
- Interchangeable with Victaulic and Grinnell
- Underwriters listed and Factory Mutual approved

Nominal Size	C to E	Approx. Weight Lbs.	Part #	Price / Each
2"	2"	1.4	L2045	\$17.75
2½"	21/4"	2.3	L2545	17.70
3"	21/2"	3.2	L3045	28.00
4"	3"	5.3	L4045	40.95
5"	31/4"	7.9	L5145	101.00
6"	3½"	11.0	L6045	84.00
8"	41/4"	20.0	L8045	165.00

Interchangeable with:

<u>Victaulic's #110</u>

Grinnell's #7051





Grooved End Fittings - Series 90 (I)

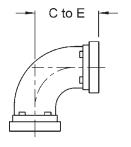
- Designed to provide minimum pressure drop and uniform strength
- Maximum working pressure is 1000 PSI
- Ductile iron body with rust inhibiting paint
- Interchangeable with Victaulic and Grinnell
- Underwriters listed and Factory Mutual approved

Nominal Size	C to E	Approx. Weight Lbs.	Part #	Price / Each
2"	31/4"	2.1	L502	\$18.00
2½"	3¾"	3.0	L5025	20.70
3"	41/4"	4.7	L503	33.00
4"	5"	7.3	L504	43.35
6"	6½"	17.6	L506	103.00
8"	73/4"	31.9	L508	230.00

Interchangeable with:

<u>Victaulic's #10</u>

Grinnell's #7050



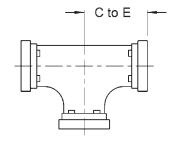




- Designed to provide minimum pressure drop and uniform strength
- Maximum working pressure is 1000 PSI
- · Ductile iron body with rust inhibiting paint
- Interchangeable with Victaulic and Grinnell
- Underwriters listed and Factory Mutual approved

Price / Each	Part #	Approx. Weight Lbs.	C to E	Nominal Size
\$26.00	T602	3.2	31/4"	2"
32.00	T6025	4.5	3¾"	21/2"
44.00	T603	5.9	41/4"	3"
51.00	T604	11.0	5"	4"
175.00	T606	24.6	6½"	6"
337.00	T608	40.0	73/4"	8"

Interchangeable with:
Victaulic's #20
Grinnell's #7060







DPL108 481





