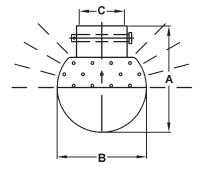
•

Fixed Spray Balls

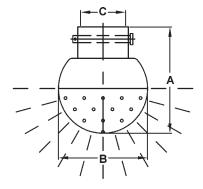
- 304 / 316L stainless steel
- · Heavy stainless steel construction for longer life
- · Various spray patterns available, (blanks available as special order)
- Stationary designed to be mounted to a tube or pipe
- Typical uses are in food and beverage industries for cleaning storage tanks

Size	Spray	304L 316L Dimensions (in)				
5126	Pattern	Part Number	Part Number	A	В	С
1"	360°	STC-360-G100	STC-360-R100	3.04	2.45	1.005
1½"	360°	STC-360-G150	STC-360-R150	3.54	2.95	1.505
1"	180° bottom	STC-180B-G100		3.54	2.95	1.005
1½"	180° bottom	STC-180B-G150		3.54	2.95	1.505
1"	180° top	STC-180T-G100		3.54	2.95	1.005
1½"	180° top	STC-180T-G150	STC-180T-R150	3.54	2.95	1.505

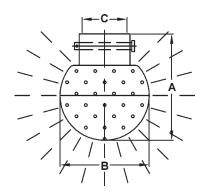








180° Lower Pattern



360° Pattern

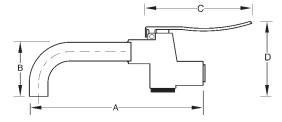
Topping Gun

Topping Gun - BTG

- All 304 stainless steel construction
- 1/2" female NPT inlet
- 1/2" OD tube outlet
- Squeeze handle for easy opening and control
- Spring loaded trigger for positive shutoff
- EPDM seals and gaskets
- Water at ambient temperature and a 10' of static head and 1' of discharge losses volumetric flow rate = 7 GPM

	Dimer	Part		
Α	В	С	D	Number
8.094	3.375	4.750	4.563	BTG-G50





2

Note: All dimensions are in inches. Dimensions are approximate. Engineering dimensions are available upon request. Specifications are subject to change without notice.

Dixon Sanitary 2008 Catalog 169

